
# 2021 Year 11 Activity Survey Analysis

## Warwickshire County Council


#### Meeting the Duty to Participate

	No. of Clients	%
Meeting the Duty to Participate	6058	97.5%
Not Participating	137	2.2%
Temporary Break from Learning	14	0.2%
Working Towards	1	0.0%
Yet to be Obtained	1	0.0%
Total	6211	

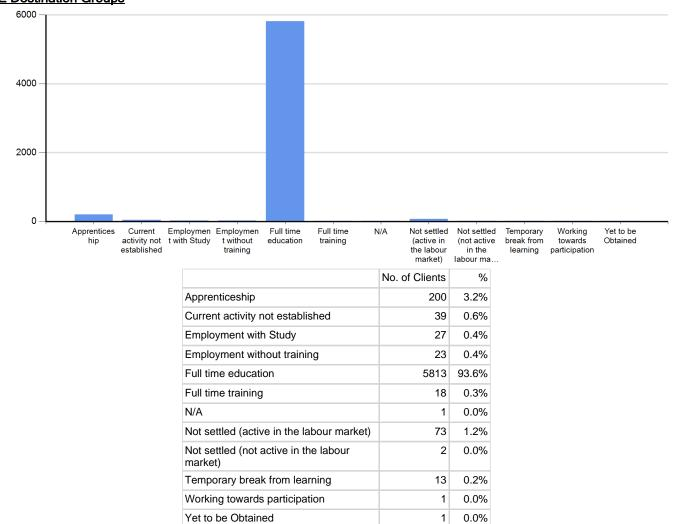


#### NEET Outcomes

	No. of Clients	%
EET	6088	98.0%
NEET	83	1.3%
Not Known	39	0.6%
Yet to be Obtained	1	0.0%
Total	6211	



#### **DfE Destination Groups**



IOTAL	6211
-------	------

#### List of Destinations

	No. of Clients	%
Yet to be Obtained	1	0.0%
2.01 School Sixth Form	2884	46.4%
2.02 Sixth Form College	89	1.4%
2.03 Further Education	2807	45.2%
2.06 Part Time Education	2	0.0%
2.09 Gap Year students	1	0.0%
2.07 Other post 16 education	33	0.5%
3.07 Apprenticeships	200	3.2%
3.08 Full-time employment with study	27	0.4%
3.12 Employment without training	9	0.1%
3.11 Employment with non-accredited training	13	0.2%
3.14 Temporary employment	1	0.0%
3.13 Part Time Employment	3	0.0%
4.02 Study Programme	12	0.2%
4.05 Other training (private training organisation)	1	0.0%
4.03 Traineeship	5	0.1%
3.16 Re-engagement	1	0.0%
5.04 Those not yet ready for work or learning	17	0.3%
5.03 Start Date agreed	1	0.0%
5.01 Seeking employment - educ or trng only	50	0.8%
5.07 Teenage parents	2	0.0%
5.09 Illness	7	0.1%
5.06 Pregnancy	4	0.1%
5.12 Other reason for being Not Available	2	0.0%
Year 11 Leaver Unknown(CCISONLY)	38	0.6%
6.03 Cannot Be Contacted	1	0.0%
Total	6211	

### Of those remaining in Sixth Form...

	No. of Clients	%
remains in own sixth form	2249	78.0%
chose to attend a different school	635	22.0%
Total	2884	

The above information has been compiled by Prospects on behalf of Warwickshire County Council. Information required to create this report has been gathered from a number of sources. Prospects can accept no responsibility for any interpretation or action based on the information.